

A 30 μW Embedded Real Time Cetacean Smart Detector

Sebastián Marzetti, Valentin Gies, Paul Best, Valentin Barchasz, Sébastien Paris, Hervé Barthélémy, Hervé Glotin

▶ To cite this version:

Sebastián Marzetti, Valentin Gies, Paul Best, Valentin Barchasz, Sébastien Paris, et al.. A 30 μ W Embedded Real Time Cetacean Smart Detector. Electronics, 2021, 10 (7), pp.819. 10.3390/electronics10070819 . hal-03502818

HAL Id: hal-03502818 https://univ-tln.hal.science/hal-03502818

Submitted on 26 Dec 2021

HAL is a multi-disciplinary open access archive for the deposit and dissemination of scientific research documents, whether they are published or not. The documents may come from teaching and research institutions in France or abroad, or from public or private research centers. L'archive ouverte pluridisciplinaire **HAL**, est destinée au dépôt et à la diffusion de documents scientifiques de niveau recherche, publiés ou non, émanant des établissements d'enseignement et de recherche français ou étrangers, des laboratoires publics ou privés.



Article

A 30 μW Embedded Real Time Cetacean Smart Detector

Sebastián Marzetti^{1,4}, Valentin Gies^{1,2,4}, Paul Best^{3,4}, Valentin Barchasz^{1,2,4}, Sébastien Paris^{3,4}, Hervé Barthélémy^{1,4}, Hervé Glotin^{2,3,4}

- ¹ Université de Toulon, Aix Marseille Univ, CNRS, IM2NP, Toulon, France
- ² Université de Toulon, SMIoT, Toulon, France www.smiot.fr
- ³ Université de Toulon, Aix Marseille Univ, CNRS, LIS, DYNI, Toulon, France
- ⁴ Université de Toulon, INPS, Toulon, France
- * Correspondence: gies@univ-tln.fr; Tel.: +33 628357685

Version March 22, 2021 submitted to Electronics

- Abstract: Cetacean monitoring is key to their protection. Understanding their behaviour relies on
- multi-channel and high sampling rate under-water acoustic recordings for identifying and tracking
- them in a passive way. However, a lot of energy and data storage is required, requiring frequent
- human maintenance operations. To cope with these constraints, an ultra-low power mixed signal
- always-on wake-up is proposed. Based on pulse pattern analysis, it can be used for triggering a
- 6 multi-channel high performance recorder only when cetacean clicks are detected, thus increasing
- autonomy and saving storage space. This detector is implemented as a mixed architecture making
- the most of analog and digital primitives: this combination improves drastically power consumption
- by processing high frequency data using analog features and lower frequency ones in a digital way.
- Furthermore, a bioacoustic expert system is proposed for improving detection accuracy (in ultra
- low-power) via state-machines.
- Power consumption of the system is lower than 30 μW in always-on mode, allowing an autonomy
- of 2 years on a single CR2032 battery cell with a high detection accuracy. The receiver operating
- characteristic (ROC) curve obtained has an area under curve of 85% using expert rules and 75%
- without it. This implementation provides an excellent trade-off between detection accuracy and
- The improvement provides an extension under the provides accounts, accounting the
- power consumption. Focused on sperm whales, it can be tuned to detect other species emitting pulse
- trains. This approach facilitates biodiversity studies, reducing maintenance operations and allowing
- the use of lighter, more compact and portable recording equipment, as large batteries are not longer
- required. Additionally, recording only useful data helps to reduce the dataset labelling time.
- Keywords: Embedded Artificial Intelligence, Ultra-Low Power, Pattern Detection, Expert System,
- Biosonar, Always-On Wake-up, Pulse train.

1. Introduction

Every day, more than one hundred animal species disappear in the world. Since the 16^{th} century at least 680 vertebrate species have been driven to extinction by human actions 1 .

Improving understanding of animals can help protecting them. Biodiversity monitoring is fundamental for that, using complementary techniques going from recorded video analysis to manual census. This article focuses on one of the most relevant technique: acoustic monitoring of animals emitting sound pulses, bursts or frequency chirps [1]. This category involves several species, from the

 $^{^{1} \}quad https://www.un.org/sustainable development/blog/2019/05/nature-decline-unprecedented-report/sustainable development/blog/2019/05/nature-decline-unprecedented-report/sustainable development/blog/2019/05/nature-decline-unprecedented-report/sustainable development/blog/2019/05/nature-decline-unprecedented-report/sustainable development/sustainable development/blog/2019/05/nature-decline-unprecedented-report/sustainable development/sustainable developme$

smallest such as insects or birds emitting trains of voiced pulses [2,3] to the largest mammals. Indeed, most of the biomass emits trains of pulses mainly for echolocation, sometimes with high frequency pulses, sometimes at lower frequencies. Biosonars are a perfect examples of trains of clicks or pulses emissions in different propagation environments: air for bats, water for marine mammals. While usually high frequency such as for bats, biosonars can also rely on low frequency voiced pulses trains: an example is the blue whale, emitting strong pulses at a frequency of 25 Hz.

To illustrate our work, sperm whales (*Physeter macrocephalus*, Pm) have been chosen as a relevant case study. They use a biosonar to sense deep sea by echolocation, emitting click trains, and can be considered as a relevant case study as their echolocation technique is very close to other species. That means results obtained in this paper can be extended to other animals with minor adjustments such as modifying filters frequencies.

Some cetacean species have been categorized as vulnerable among the endangered species. This is a result of anthropogenic activities creating chemical and acoustic pollution, leading to a slow decay of the populations. However, it is hard to cope with these global issues at a local scale. It is not the same with fishing or transportation activities [4] which also cause many cetacean deaths due to collision with boats or fishing by-catch [5,6]. In contrast with global issues, this can be locally avoided by detecting cetaceans in real time: some boat and whale collisions could be prevented if relevant alerts were sent to in time. This is the main purpose of this work, as well as monitoring them accurately in order to gather a better knowledge about them.

Sperm whale monitoring is subject to several constraints. When installed in strict nature reserves, recording systems need to be autonomous for a very long time, leading to important requirements in battery life, especially if used in always-on mode. On the other hand, echolocation pulses contain high frequency information, requiring high sampling rate recordings, which consumes a lot of embedded energy. As these sea giants are rarely present, in standard always-on recorders, most of this energy is lost by recording empty sequences at a high sampling rate. in this sense, power consumption can be drastically reduced by activating high performance recording and analysis only when animals are suspected to be present. For our system, this relies on using an always-on ultra-low power wake-up detector as a first step. It is the topic of this paper. A case study on a real sperm whales data-set is presented with an embedded pulse detection technique. Detection accuracy is further improved by using an expert rules system to reject false positives.

1.1. Sperm whale biosonar

Sperm whales use echolocation for orientation and prey localization as shown in Fig. 1. Signals emitted are composed by sequences of *clicks* named *click trains*. [7–11]. A sperm whale click is a transient wave as shown Fig.2 and is composed of a direct and a reflected pulses emitted by pneumatic compression [12,13] (Fig.1). Depending on the relative orientation of the animal and the receiver, as well as the size of its head, the *Inter Pulse Intervals* (IPI) of this click going from 1 to 10 ms varies. Detection algorithms have to be compliant with these variations. IPI is an interesting feature to discriminate between species and will be discussed later in the paper, however in this study, as a proof of concept, we will first integrate ICI that is also a discriminant features of this species.

Multipulsed clicks are transients (Fig.2) with a frequency spectrum going from 8kHz to 20kHz (Fig.3) [14–17]. Each click is separated from the next one by a time interval $T_{InterClick} \in [100ms; 1s]$.

Cetaceans monitoring is complex because these mammals are spending most of their life in deep water, going down to 2000 m under sea-level and moving on long distances. Moreover, due to the sparsity of these animals, they are rarely present in a given area. Consequently, when an

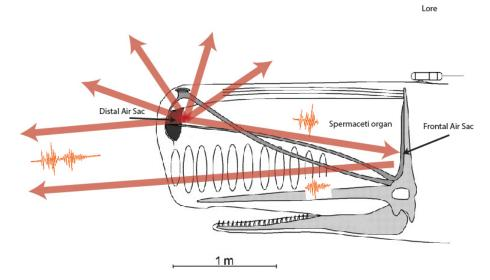


Figure 1. Sperm whale emission principle: a pulse is emitted by the distal air sac, propagated by the spermaceti organ and reflected by the frontal air sac.

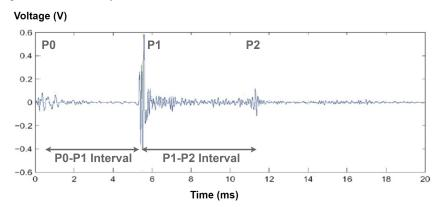


Figure 2. Physeter Macrocephalus click signal.

always-on recorder is used for monitoring, memory storage and energy are spent in an inefficient manner. This is all the more crucial when high frequency recordings with multiple hydrophones is performed (necessary to locate the acoustic emitters such as in [17–19]. This implies using large batteries and storage capacities to be able to record in always-on mode sperm whales from multiple hydrophones over a long period of time. This makes monitoring of these species a technical challenge, as bio-environmental equipment is heavy, expensive, costly to install and maintain. Thus, reducing the size and increasing autonomy of these recorders is key to facilitate biodiversity monitoring.

1.2. Keys to ultra-low power monitoring system

81

82

83

84

86

87

90 91

92

To achieve ultra low power consumption in monitoring systems, continuous recording is not an efficient option as most of the time animals are not present. Instead, selective recording and analysis of times an animal has been detected is preferable. We thus choose to keep only simple detectors consuming a few μW always-on. In this way, power and data storage consumption can be drastically reduced by recording data only when the probability of having a cetacean signal is high.

However, in order to achieve a state-of-art detection accuracy, using ultra-low power detectors can be too limited. Instead of that, it is advisable to implement the detector in three stages as shown in Fig.4 in green, orange and red. These three stages correspond to the three different types of embedded artificial intelligence implementations, each one having a different magnitude of power consumption

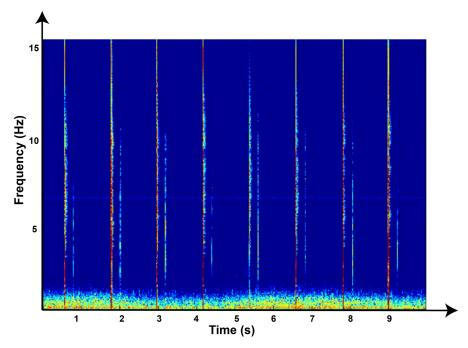


Figure 3. Spectrogram of a Sperm Whale click train.

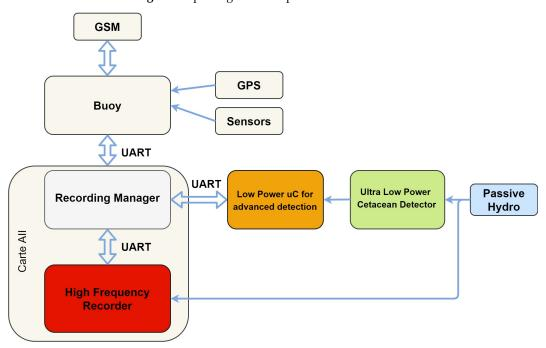


Figure 4. Cetacean Monitoring System.

as shown in Fig.5. These three stages are described here:

• First stage: an ultra-low power mixed signal analog-digital acoustic wake-up system (green block in Fig.4): It processes high frequency input signal using analog primitives, triggering an event when high energy pulses at specific frequencies occur. It is also robust to ambient sea noise, as the latter is measured using analog filters and a digital ultra low power processor working at low frequency. Having a power consumption of 30 μ W, it can be classified as an ultra-low power AI circuit as described in Fig.5.

97

98

99

100

101

102

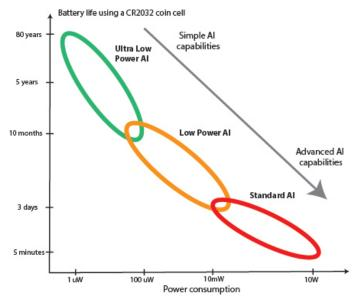


Figure 5. Different types of embedded AI according to their power consumption

It also enters the category of ultra-low power wake-up, among other existing ones presented in Tab. 1 and described here with their advantages and drawbacks. It is important to note that in this comparison, most of proposed wake-up are standard envelope detectors without smart features for improving their versatility and their detection capabilities such as :

- Adapting to ambient noise for adjusting detection level automatically.
- Classifying signals considering their spectrum.
- Implementing temporal pattern detection for improving classification based on expert rules.

Application	Frequency	Ref	Power	Year	Noise	Embedded
	[Hz]		consump.		immunity	AI
			[<i>µW</i>]			
Seismic detection	1.0×10^{2}	[20]	4.0×10^{-2}	2015	No	No
Acoustic sensing and classification	5.0×10^{2}	[21]	1.2×10^{-2}	2018	No	Yes
Envelope detector wake-up	1.0×10^{3}	[22]	1.8	2005	No	No
Voice activity detector wake-up	5.0×10^{3}	[23]	6.0	2016	No	No
Cetacean click detector	2.0×10^{4}	This paper	3.0×10^{1}	2021	Yes	Yes
Ultrasonic envelope detector wake-up	$^*4.1 \times 10^4$	[24]	1.0	2017	No	No
Ultrasonic wake-up	$*5.7 \times 10^{4}$	[25]	8.0×10^{-3}	2019	No	No
Adjustable frequency detector wake-up	3.0×10^{5}	[26]	3.4×10^{1}	2018	No	No
AM signal detector wake-up	3.2×10^{8}	[27]	7.4	2018	No	No
UHF signal detector wake-up	2.0×10^{9}	[28]	5.2×10^{1}	2008	No	No

^{*} Frequency cannot be changed

Table 1. Comparison of proposed cetacean click detector and existing wake-up.

This comparison is ordered by the frequency capability of the detector, considering this has a strong impact on power consumption.

On of the most interesting implementation is a low frequency (500 Hz) acoustic signal processor able to distinguish cars, trucks and generators noises for a power consumption equal to 12 nW [21]. This one is too limited in frequency for cetaceans and cannot detect mixed temporal and frequency patterns such as sperm whales clicks, but achieves a remarkable ultra-low power consumption that can be considered as a milestone for a further silicon implementation of our solution. Another wake-up detecting low seismic frequencies is proposed in [20], featuring a

109

111

112

113

114

115

118

very low $40 \, nW$ power consumption but without classification capabilities and with a limited frequency range ($40 \, \text{to} \, 100 \, Hz$). [22] is also an energy efficient ($1.8 \, \mu W$) envelope detector working at 1kHz, but doesn't implement advanced AI features anymore. These first 3 implementations have a very low power consumption corresponding to limited operation frequencies, and cannot be used for cetacean detection because of that.

[24,25] are implementations able to deal with sperm whales signal frequencies. They are energy efficient but focused on detection of given and fixed specific ultra-sonic frequencies (41 kHz and 57 kHz respectively). Used for remote activation of devices, they can not be used for pattern detection with temporal and frequency analysis. [26,29] have a wide input frequency range, but are based on digital or analog discrete circuits making their power consumption higher than previous implementations (34 μ W). However, they can be used for detecting an adjustable specific frequency in a narrow band, making them interesting for several applications, but cannot implement cetacean detection experts rules.

Higher frequency wake-up are proposed for comparison purpose such as [28] working at 2 GHz: it is a radio frequency (RF) detector having a power consumption of 52 μ W. [27] presents an interesting optimized envelope detector for amplitude-modulated (AM) signal at 315 MHz. It uses an interesting technique of frequency shifting using passive components for reducing power consumption, but can not implements AI detection rules.

Finally, none of the solutions presented in Tab.1 can be used for detecting cetaceans and more precisely sperm whales clicks: this is the topic of this paper and proposed solution is described extensively in Section 2, combining ultra-low power analog features and digital processing computed using the *sensor controller* of a low-power SoC. This allows to achieve low power detection of complex events based on their frequency and temporal attributes at a rather high frequency (20 kHz).

- Second stage: a low-power micro-controller is implemented as a second stage detector (orange block in Fig.4), adding the ability to automatically tune the sensitivity of the first stage. It is implemented on a low power microcontroller (ARM M4). Described in Section 3.3, one of its features is a state machine implementing expert rules: events generated by the ultra low power detector (first stage) are analysed to avoid some false-positives and thus improving click detection reliability. Another option for this second stage could be to use an embedded shallow neural network such as in [30–32]. State machine analysis is performed only when events have been generated by the first stage, leading to a very low microcontroller activity (less than 0.01% of the time). Consequently, average power consumption of this stage is lower than the first one, even if this instantaneous consumption is a M4 microcontroller one during the analysis. A second state machine, is implemented to dynamically tune click detection sensitivity of the first stage detector, according to current false positive and true positive rates observed. It is described extensively in Section 2.
- Third stage: a higher power 4-channels recorder (red block in Fig.4), able to compute deep-learning signal analysis, is triggered by the second stage. It allows recording several channels at a high sampling rate, but consumes a lot of energy (more than 1.2W). It implements 24 bits analog digital converter (ADC), 512 ksps temporal resolution, and channel synchronization, all of which are key to allow sound source classification and localization. This recorder is started only when clicks have been validated by the expert rule state machine, reducing drastically its average power consumption compared to an always-on recorder. Active less than 0.05% of the time in real conditions (due to the sparsity of sperm-whales), it extends the battery life of the recorder by a factor 2000, reducing its average power consumption to less than 1mW. This allows an important battery and overall size reduction, easing its installation and maintenance while reducing its cost. This high resolution recorder named Qualilife HighBlue [18] has been designed

172

173

174

by SMIoT [33] but is not on the scope of this paper. It is used in Caribbean Marine Mammals Preservation Network (*CARIMAM*) project to monitor Caribbean underwater biodiversity at a large scale.

This data acquisition system is embedded in a waterproof sonobuoy designed by OSEAN company in France (Fig.6). This sonobuoy nammed Bombyx2, is the version 2 of Bombyx1 [34]. It is designed and used for the next five years to monitor cetaceans presence in real-time in order to prevent collisions with ships in Cetacean sanctuary Pelagos and elsewhere [5].



Figure 6. Bombyx2 - Project Interreg Maritime GIAS (whale anti-collision sonobuoy), here presented with communication antenna (4G or Iridium antenna) but without the acoustic 5 hydrophones antenna. The complete Bombyx2 is co-designed by LIS DYNI and IM2NP laboratories, SMIoT platform, OSEAN company.

It is important to note that this paper only focuses on the ultra-low power part of the wake-up system as well as the dynamic expert rules based tuning algorithm: Section 2 presents the ultra-low power cetacean click detector, Section 3 describes optimization of the algorithm using experts rules and automatic gain control. Results of both detector stages are discussed in their respective sections and a final conclusion is presented in section 4.

2. Ultra-Low Power Always-On Wake-Up Based on Acoustic Energy Analysis

2.1. System architecture

179

180

181

The ultra-low power sperm whales pulse detector first and second stage implementation is presented in Fig. 7 as a functional block diagram. It aims at detecting sudden increases in acoustic

193

194 195

197

level on well-defined frequencies (8 *kHz to* 20 *kHz*) characteristic of cetacean clicks. It relies on the following circuits having ultra-low power consumption:

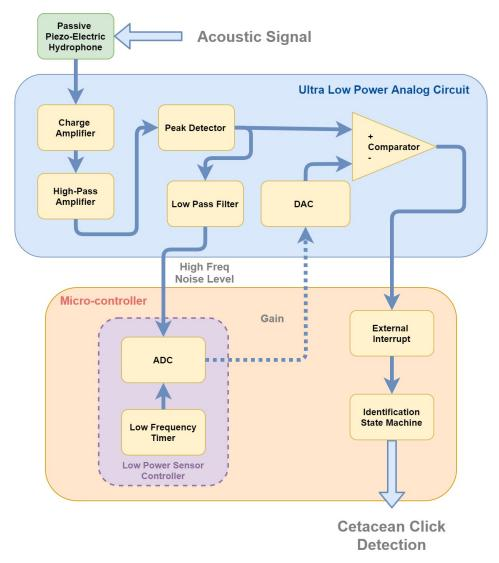


Figure 7. Sperm Whales detector block diagram.

- Passive piezoelectric hydrophone having a measurement bandwidth of *50kHz*. This passive sensor has been chosen to minimize power consumption, compared to amplified ones.
- Charge amplifier to amplify the piezoelectric charge signal. Integrator having a high input impedance, it converts acoustic piezo sensor charge into voltage, multiplying it by the inverse of the capacitance C_1 in the feedback path as shown on Fig. 9. Without considering the additional resistor, this leads to:

$$V_{Out} = \frac{1}{C_1} \int \frac{dQ}{dt}$$

Additional resistor R_1 forms a low-pass filter with C_1 to limit the frequency bandwidth of the hydrophone to 20 kHz, the maximum frequency present in sperm whales clicks. Power consumption of this block is: $0.9 \, \mu A$.

• High-pass amplifier: as sperm whales pulse frequencies spread from 8 to 20 kHz, a band pass filter is used to focus only on relevant signal. This filter gain Bode diagram is presented in Fig.

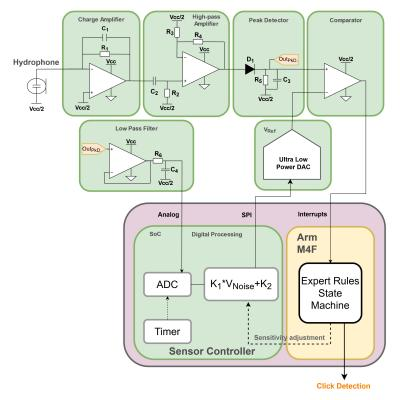


Figure 8. Electronic circuit of the always-on wake-up. ultra-low power parts are in green, low-power digital parts are in yellow. Voltage regulator and 1.65*V* reference are not presented.

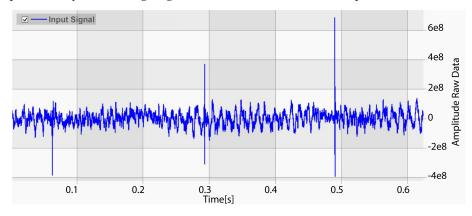


Figure 9. Cetacean click signal in output of the charge amplifier. Three clicks are present in the signal as well as sea noise.

10 . This band-pass filter is formed by the preceding low-pass filter and a high-pass amplifying filter cutting near 8 kHz. Amplification factor is 10. An ultra-low power op-amp (MAXIM MAX409A~[35]) is used in this block, having a power consumption of 1 μA for a gain bandwidth

product equal to 150 kHz, allowing amplification by a factor 10 at 15 kHz.

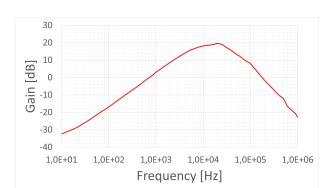


Figure 10. High-pass active filter measured frequency response.

- Low Pass Peak Detector: signal envelope is extracted using passive components: a diode [36] and a RC low pass filter having a time constant equal to 10ms. This peak detector gathers multiples click reverberations P0, P1 and P2 (Fig. 2) of a cetacean click into one single detection as shown in Fig. 12. Power consumption of this passive block is null. It is important to note that signal envelope is properly detected when input signal is increasing, but not when it is decreasing: output cannot decrease faster than the RC discharge. Thus, measuring output pulse time returns a result more related to pulse amplitude than to its duration. Improving this can be done by adding a reset circuit activated when input signal stays under a given threshold during a very short time. This have been considered in this work, but this circuit also add an additional power consumption that is not worthwhile. As explained in Section 3, it is useful to distinguish between cetacean clicks and periodic anthropogenic noise : sperm whales clicks are very short pulses (1 ms) separated by a long pulse interval (100 ms to 1 s) whereas common anthropogenic noises are mainly continuously repetitive ones (motor boats vibrations for example). In these conditions, adding a RC discharge having a duration of 3RC = 30ms to the cetacean pulses doesn't affect the algorithm for detecting isolated pulses repeated with a long time interval. Thus, reset circuit is not necessary and has been removed.
- Low pass filter for sea noise estimation: in order to avoid false positives, average sea noise level must be estimated as a reference value for peak extraction. This is done using a low-pass filter with a cutoff frequency of 0.1 Hz in output of the peak detector. When a stationary noise is present, output V_{Noise} increases as it depends on the average of successive input signal amplitudes. In this way, a heavy swell or a motorboat cruising around the hydrophone will increase V_{Noise} , whereas an isolated sperm whale click will not change the input average amplitude and therefore V_{Noise} . Thus, this long period low-pass filter provides an estimate of the sea noise level in the frequency band of interest. To implement this block, a voltage follower (implemented using an operational amplifier LPV811 [37]) acting as a voltage buffer is added between the peak detector and the low-pass filter, consuming 600 nA.
- Comparator: this component is responsible for comparing the signal envelope (output of the peak detector) to a reference value V_{Ref} proportional to the estimated average sea noise level. When the output of peak detector block is higher than the reference value, a detection event is generated, triggering an interrupt in the processing microcontroller. The power consumption of this ultra-low power analog comparator is 320 nA.
- Reference value V_{Ref} generation: this feature is fundamental for the algorithm reliability. In a first approach, it seems evident to set $V_{Ref} = KV_{Noise}$. However, for a calm sea, this noise level will be very low, and possibly under the inner noise level of the hydrophone combined with its

213 214 215

216

217

203

205

206

207

208

210

211

212

201

218 219 220

221

222

224

225

226

227

228 229 230

231

233

234

238

239

241

242

247

249

253

254

255

260

261

262

$$V_{Ref} = K_1 V_{Noise} + K_2, \tag{1}$$

where K_1 and K_2 are constants to be optimized according to AUC or specific fonctional points. Too small K_1 and K_2 generate false alarms as the reference level of the comparator is low, while high K_1 and K_2 constants result in a loss of smallest clicks of a distant sperm whale, as well as when the average sea noise level is important.

Doing these adjustments using analog circuits (Fig. 11) requires an adjustable constant generator, an adjustable amplifier and an adder. This solution has a power consumption of 58 μA , mainly due to the use of digital potentiometers allowing up to 1 $M\Omega$ resistances, such as AD5222[38], consuming 40 μA .

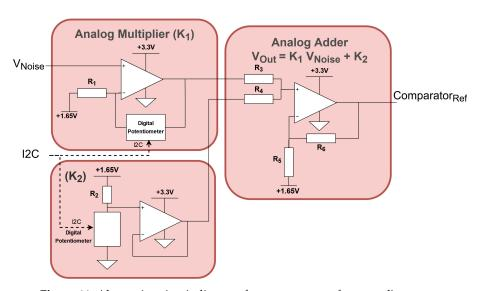


Figure 11. Alternative circuit diagram for comparator reference adjustment.

Compared with other parts of the analog front-end, the comparator reference adjustment power consumption is too high and needs to be reduced. There is another way of proceeding, less power consuming and more versatile: using an ultra-low power digital processor used to acquire average sea noise level V_{Noise} with an analog to digital converter (ADC) at a low sampling frequency rate. Then, computing V_{Ref} is done digitally and converted into an analog value entering the comparator, using an ultra-low power Digital Analog Converter (DAC). These operations are implemented using an ultra-low power system on chip (CC2652[39]) having a circuit dedicated to low frequency operations, named *sensor controller*. This circuit can be activated while the main processor is in sleep mode, leading to an ultra low power consumption of 4 μA for ADC conversion of average sea noise level at 0.1 Hz. A LTC1662[40] DAC is used to convert the reference value transmitted by the *sensor controller* in SPI to an analogical value. Corresponding power consumption is $1.5 \,\mu A$, leading to an overall consumption of $5.5 \,\mu A$.

This shows that mixing analog and digital ultra low power techniques can be a power efficient way of processing an analog signal. It makes the most of using analog computations for high frequency signal processing and digital computations for low frequency ones.

It is important to note that in Equation 1, constants K_1 and K_2 are fixed hyper-parameters of the model that can be adjusted by grid search algorithms in order to maximize click

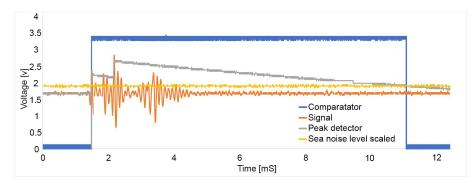


Figure 12. Real cetacean clicks and analog detection algorithm waveforms. High-pass filtered input signal is in orange, V_{Ref} in yellow, click envelope in grey and comparator output in blue.

detection accuracy as described in 2.2. However, depending on experimental conditions such as anthropogenic noise, sea noise evaluation can be biased, leading to false alarms. In this case, algorithm reliability can be improved by adjusting dynamically K_1 and K_2 in order to avoid false alarms. This adjustments are done using a state machine based automatic gain control introduced in Section 3.

- Voltage regulator: a 3.3*V* supply voltage value has been chosen. Powered by a single Li-Ion 3.7*V* cell, a Microchip *MCP1810*[41] linear voltage regulator is used, having a power consumption of 20*nA*. Reducing the input voltage to 1.8*V* would be a good option and will be done in a further work.
- Voltage reference: a single 3.3*V* supply is used, requiring to generate a virtual 1.65*V* ground voltage. This in done using a 1.65*V* voltage divider followed by an analog buffer (using a LPV811 opeartional amplifier[37]) having a current consumption of 0.58 *µA*.

Table 2 shows the power consumption of each circuit used in the ultra-low power part of the click detector, leading to an aggregated power consumption of 12.5 μA , without using expert system state machines. Measurements have been done using a custom mixed analog-digital breadboard shown on Fig. 13 and designed for this project. This board is fully functional and allows to measure precisely power consumption of each analog and digital modules by physically connecting or disconnecting power supplies of each stage. Considering there are limited space constraints in the sonobuoy, this breadboard has been used in this form during experiments. Its size will be reduced in the future, but without changing anything to the implemented analog features. However, it is noticeable that many available features in the development board shown on Fig 13 have not been used. 4 Sallen-Key structures, 4 multiple feedback (MFB) structure, 4 peak detectors, 2 DAC, 4 passive filters, 4 comparators and 4 delay lines are available on the board, with a CC2652 for the digital part. Only 2 Sallen-Key structures, 1 peak detector, 1 passive low-pass filter, 1 comparator and the CC2652 SoC have been used for implementing the system (plus one more analog structure for the charge amplifier that can be implemented using an additional MFB structure, but is not in the scope of this paper). Each block of the analog implementation is detailed in Table 2.

2.2. Results

Signal waveforms obtained using the analog detection algorithm are shown on Fig. 12. As explained before, an important feature of the proposed ultra-low power cetacean detector is the ability to automatically tune the comparator reference value V_{Ref} described in Eq. 1 depending on the sea ambient noise. This equation uses 2 fixed hyper-parameters K_1 and K_2 that have to be optimised in




Table 2. Always-on ultra-low power analog circuits implementation and power consumption (μA).




Figure 13. Analog test and power measurement board.

Performance is evaluated using a test set of 100 underwater recordings, with and without sperm whale clicks. They are chosen at random in a labelled database composed of samples from the BOMBYX project sonobuoy [34]. The dataset is composed of 8% of clean samples, and 92% of noisy ones (either boat noise or white noise were added at -6, 0, 6, 12, 18, 24 dB signal-to-noise ratio (SNR)). There is equal number of positive and negative samples. For *Findability*, *Accessibility*, *Interoperability*, and Reuse (FAIR) comparisons to other detectors, the full labeled dataset (including pulses of another mediterranean fin whales) is available online at SABIOD.org².

Receiver Operating Characteristic (ROC) curve of the ultra-low power click detector is presented in blue in Fig. 15: Area Under the Curve (AUC) is 75%. An optimal configuration corresponds to $K_1 = 4.3$ and $K_2 = 0.25V$. This is a relevant achievement considering system power consumption is only 12.5 μ A. Moreover, it is important to note that the reference database is mainly focused on sperm whales and motorboats but has very few samples of silent sea. Consequently, detecting clicks on this database is much more difficult than it would be in real conditions with a frequently quiet sea.

3. Improving click detection using expert bioacoustic rules

The proposed ultra-low power click detector relies on the real time analysis of the input acoustic signal in order to detect a sudden increase in its energy. The output of the comparator corresponds to a logical 1 during a click. However, other types of acoustic signal having a high level in high frequencies, such as a motorboat running close to the hydrophone, can also trigger the comparator, leading to false alarms.

http://sabiod.org/pub/dataset/PhyseterM-and-BalaenopteraP-dataset.zip

323

329

330

331

332

333

337

338

339

345

346

347

350

351

352

356

357 358

359

360

363

3.1. *Implementing expert rules in ultra-low power using state machines*

In order to improve the accuracy of the detection algorithm, an ultra-low power improvement based on two bioacoustical expert rules is proposed. It relies on :

- Click duration: a cetacean click has a well-known shape [13], its main peak lasts between 50 μs and 200 μs and can be repeated a few times. This first expert rule is used to decide whether the received pulse fits this interval or not, corresponding to a high probability for the received signal to be a click.
- Inter-click interval: time between two successive clicks is also well-defined (*Interval* ∈ [100*ms*; 1*s*]) [13] and can be used as a second expert rule to confirm if two successive clicks can be part of a click train or not. Process is iterated on each new click.

These expert rules can be implemented efficiently using a micro-controller. As described in the left diagram of Fig.14, it relies on a simple state machine, leading to a very low additional power consumption. When an event (rising edge) is generated in output of the comparator, meaning that a high energy signal has been received in the given frequency band, the state machine starts waiting for a falling edge. The latter corresponds to the end of the high energy pulse whose duration is compared to a reference interval (the first expert rule) in order to determine whether the pulse is consistent with the possible acoustic emission of sperm whales or not. If it is, a click counter is incremented and the next click detection is started. If the click is not the first one, inter-click duration is calculated and compared to a second reference interval using the second expert rule. If the inter-click duration is in the interval, click detection is validated and a *true positive* (TP) counter is incremented, otherwise a *false positive* (FP) counter is incremented.

3.2. Automatic gain control

As described before, using expert rules also allows to get indications on the number of true and false positives. This is useful to fine tune the main detection algorithm and especially K_1 and K_2 constants used to generate the comparator reference as described in Equation 1. If the constant is too high, clicks will be missed, if it is too low, the comparator output will be triggered on unwanted signals. In order to dynamically adjust these constants, a second state machine implementing an automatic gain control has been proposed and is shown on the right side of Fig. 14. It uses the false-positive and true-positive counters incremented in the click detector state machine. Each time a click is identified as part of a click train, the true positive counter $Count_{TP}$ is incremented. Each time a pulse or an inter-pulse length does not comply with the expert rules, the false positive counter $Count_{TP}$ is incremented. Periodically, these counters values are reset to 0. Following situations can occur as shown in the state machine of Fig.14:

- If $Count_{FP} = 0$ and $Count_{TP} > 0$, clicks are detected. In this situation, gain is well-tuned and is not adjusted.
- If $Count_{FP} = Count_{TP} = 0$, nothing is detected, neither clicks nor other signals. Sensitivity of detection can be increased by reducing simultaneously gain K_1 and K_2 , with a minimum value of $K_1 = 2$. This reduces the reference voltage corresponding to the sea noise level (yellow line on Fig.12)
- If $Count_{FP} > 0$, false alarms are present, and gains K_1 and K_2 have to be increased simultaneously in order to avoid detection of sea noise. This can happen when weather conditions are changing very quickly or boats are approaching.

Considering power consumption, this automatic gain control can be implemented in ultra-low power, because adjustment is done when a click has been validated or not in a few μs .

3.3. Results

Results (ROC curves) of the improved detection algorithm using expert rules are shown on Fig.15. Performance is evaluated using the same test set of 100 recordings as for the click detection algorithm.

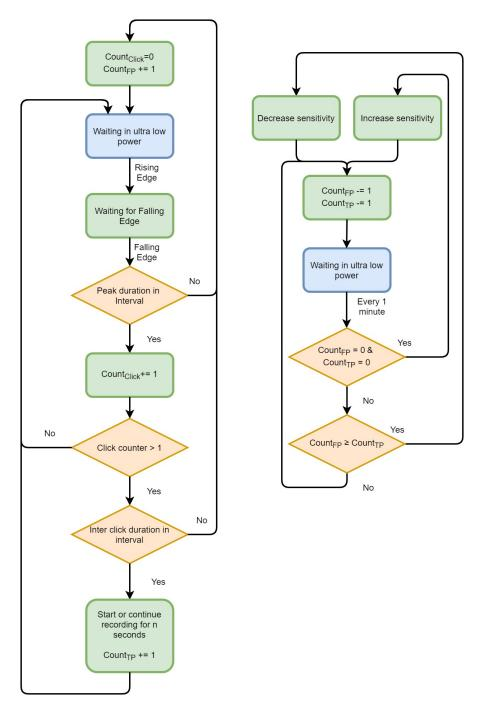


Figure 14. Cetacean click detection state machine (left), and automatic gain control state machine (right).

Area Under the Curve (AUC) is equal to 85%, compared to 75% without using the expert rules.

Power consumption impact of these expert rules and automatic gain control is low: current is increased by 4.5 μA (measured value), mainly because of a timer used for evaluating pulse and inter-pulses duration has been activated. This limited additional power consumption allows to avoid false alarms, reducing the number of high frequency recorder activation, thus saving battery power by avoiding unnecessary high-power recordings.

373 374

367 368

369

371

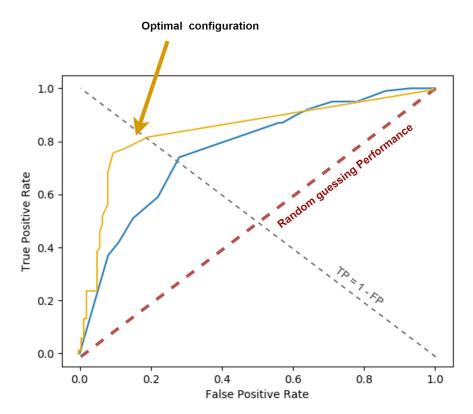


Figure 15. Click detector ROC curve using the state machine and expert rules validation (in yellow), versus without it (in blue) for different values of K_1 parameter. Area under the ROC curve is 85% using the state machine and expert rules, versus 75% without.

Proposed embedded ultra-low power cetacean detector can also be compared with a standard solution using a convolutional neural network (CNN) [43], trained and tested using the same dataset. This network has approximately 10.000 parameters. Its input signal is a windowed 512 points short-time Fourier transform (STFT), split using a Mel-Spectrum front-end. It is processed by 3 depth-wise convolution layers of 64 features. Complexity of this CNN illustrates how it can be difficult to detect cetacean clicks: its corresponding area under the curve (AUC) is 92% for a power consumption of 543.51 mW. As shown in Tab.3, proposed ultra-low power detector has an AUC of 85% (7% less accurate than the CNN solution), but its power consumption is approximately 18000 times lower. Thus, this makes it particularly relevant to be embedded in a buoy for real time long term cetacean monitoring.

	Power Consumption [µW]	AUC [%]
Proposed smart detector	30	85
CNN detector [43]	54×10^4	92

Table 3. Area Under the Curve (AUC) and power consumption comparison with the state-of-the-art detectors using the labelled database composed of samples from the BOMBYX project sonobuoy [34].

4. Conclusion

375

377

378

382

383

386

In this paper, a mixed analog-digital always-on ultra-low power smart wake-up based on pulse pattern analysis is presented. It is used for triggering a high-performance multi-channel recorder only when necessary. Its architecture makes the most of ultra-low power analogical primitives coupled with an embedded digital low-power system for fine tuning the pulse detector in order to reduce energy consumption. An ultra-low power application to sperm-whales click detection is proposed. Overall

measured power consumption of the basic click detector is 12.5 μA . Tested on a labelled dataset that is more difficult than real conditions, its area under the receiver operating characteristic (ROC) curve is equal to 75%. It can be improved using expert rules implemented with state machines, leading to an area under the curve of 85%, while consuming only 17 μA in operational conditions. This allows an autonomy of 2 years on a single CR2032 battery cell.

395 396

399

400

401

405

409

410

414

394

391

Further work will focus on more complex pattern analyses, based on same principle: merging frequency filter bank and heterogeneous temporal features analysis. More precisely, IPI feature for this species is also being integrated in an enhanced multiscaled version of the state machine to increase its AUC. Existing CNN is integrating this IPI pattern. One could reach the CNN AUC with this completed state machine, but in Ultra Low Power. IPI is also an efficient feature to discriminate between individuals of different sizes, and then to better estimate the number of individuals in an area. This would be another output of the state machine.

CC26

6 Acknowledgment

The authors thank Pôle Information, Numérique, Prévention, Santé (INPS) of Toulon University and the Embedded Electronics Technology Platform of Toulon University Scientific Microsystems for Internet of Things (SMIoT) [33] for their support in the achievement of this work. They also thank M. Poupard for labeling sperm whales database. We thank the Scaled Acoustic BIODiversity program SABIOD.org. This work is partly granted by Chair ADvanced Submarine Intelligent Listening (ADSIL) ANR-20-CHIA-0014 (http://bioacoustics.lis-lab.fr) by Agence National de la Recherche (ANR) 2020-24, ANR-18-CE40-0014 SMILES, and GIAS (Géolocalisation par Intelligence Artificielle pour la Sécurité Martime) Intereg Marittimo European whale anti-collision project.

References

- Glotin, H.; Ricard, J.; Balestriero, R. Fast Chirplet Transform to Enhance CNN Machine Listening-Validation on Animal calls and Speech. *arXiv preprint arXiv:1611.08749* **2016**.
- Goëau, H.; Glotin, H.; Vellinga, W.P.; Planqué, R.; Joly, A. LifeCLEF Bird Identification Task 2016: The
 arrival of Deep learning. CLEF: Conference and Labs of the Evaluation Forum, 2016, number 1609, pp.
 420
 440–449.
- Kobayashi, H.H.; Kudo, H.; Glotin, H.; Roger, V.; Poupard, M.; Shimotoku, D.; Fujiwara, A.; Nakamura, K.;
 Saito, K.; Sezaki, K. A Real-Time Streaming and Detection System for Bio-acoustic Ecological Studies after
 the Fukushima Accident. In *Multimedia Tools and Applications for Environmental & Biodiversity Informatics*;
 Springer, 2018; pp. 53–66.
- Weilgart, L. The impacts of anthropogenic ocean noise on cetaceans and implications for management.

 Canadian Journal of Zoology 2007, 85, 1091–1116, [https://doi.org/10.1139/Z07-101]. doi:10.1139/Z07-101.
- Panigada, S.; Pesante, G.; Zanardelli, M.; Capoulade, F.; Gannier, A.; Weinrich, M.T. Mediterranean fin whales at risk from fatal ship strikes. *Marine Pollution Bulletin* **2006**, 52, 1287–1298.
- 430 6. Pennino, M.; Pérez Roda, M.; Pierce, G.; Rotta, A. Effects of vessel traffic on relative abundance 431 and behaviour of cetaceans: the case of the bottlenose dolphins in the Archipelago de La Maddalena, 432 north-western Mediterranean sea. *Hydrobiologia* **2016**, 776, 1–12. doi:10.1007/s10750-016-2756-0.
- Weilgart, L.; Whitehead, H. Group-Specific Dialects and Geographical Variation in Coda Repertoire in South Pacific Sperm Whales. *Behavioral Ecology and Sociobiology* **1997**, 40, 277–285.
- Giard, S.; Simard, Y.; Roy, N. Decadal passive acoustics time series of St. Lawrence estuary beluga. *The Journal of the Acoustical Society of America* **2020**, *147*, 1874–1884. doi:10.1121/10.0000922.

- Simard, Y.; Roy, N. Detection and localization of blue and fin whales from large-aperture autonomous hydrophone arrays: A case study from the St. Lawrence estuary. *Canadian Acoustics Acoustique Canadienne* 2008, 36.
- Patris, J.; Malige, F.; Glotin, H.; Asch, M.; Buchan, S.J. A standardized method of classifying pulsed sounds and its application to pulse rate measurement of blue whale southeast Pacific song units. *The Journal of the Acoustical Society of America* **2019**, *146*, 2145–2154.
- Malige, F.; Patris, J.; Buchan, S.J.; Stafford, K.M.; Shabangu, F.; Findlay, K.; Hucke-Gaete, R.; Neira, S.; Clark, C.W.; Glotin, H. Inter-annual decrease in pulse rate and peak frequency of Southeast Pacific blue whale song types. *Scientific Reports* **2020**, *10*, 1–11.
- Madsen, P.T.; Payne, R.; Kristiansen, N.U.; Wahlberg, M.; Kerr, I.; Møhl, B. Sperm whale sound production studied with ultrasound time/depth-recording tags. *Journal of Experimental Biology* 2002, 205, 1899–1906, [https://jeb.biologists.org/content/205/13/1899.full.pdf].
- Møhl, B.; Wahlberg, M.; Madsen, P.; Miller, L.; Surlykke, A. Sperm whale clicks: Directionality and source level revisited. *The Journal of the Acoustical Society of America* **2000**, *107*, 638–48. doi:10.1121/1.428329.
- Giraudet, P.; Glotin, H. Real-time 3D tracking of whales by echo-robust precise TDOA estimates with a widely-spaced hydrophone array. *Applied Acoustics* **2006**, *67*, 1106–1117.
- Glotin, H.; Caudal, F.; Giraudet, P. Whales cocktail party: a real-time tracking of multiple whales. *International Journal Canadian Acoustics* **2008**, *36*, 7p.
- Ferrari, M.; Glotin, H.; Marxer, R.; Asch, M. DOCC10: Open access dataset of marine mammal transient studies and end-to-end CNN classification. Proc. Int. J. Conf on Neural Net.IJCNN, 2020.
- Poupard, M.; Ferrari, M.; Schluter, J.; Marxer, R.; Giraudet, P.; Barchasz, V.; Gies, V.; Pavan, G.; Glotin, H. Real-time Passive Acoustic 3D Tracking of Deep Diving Cetacean by Small Non-uniform Mobile Surface Antenna. IEEE International Conference on Acoustics, Speech and Signal Processing (ICASSP), 2019, pp. 8251–8255.
- Barchasz, V.; Gies, V.; Marzetti, S.; Glotin, H. A novel low-power high speed accurate and precise DAQ with embedded artificial intelligence for long term biodiversity survey. *In Proc. of the Acustica Symposium* 2020.
- Glotin, H.; Thellier, N.; Best, P.; Poupard, M.; Ferrari, M.; Viera, S.; Giés, V.; Oger, M.; Giraudet, P.; Mercier, M.; Donzé, G.; Campana, M.; Chevallier, J.; Malige, F.; Patris, J.; Prévot, J.; Cosentino, P.; Prévot d'Alvise, N.; Ourmières, Y.; Barchasz, V.; Lehir, A.; Marzetti, S.; Sarano, F.; Benveniste, J.; Gaillard, S.; de Varenne, F. Sphyrna-Odyssey 2019-2020, Rapport I: Découvertes Ethoacoustiques de Chasses Collaboratives de Cachalots en Abysse et Impacts en Mer du Confinement COVID19; 197p, CNRS LIS, Université de Toulon, 2020. http://sabiod.org/pub/SO1.pdf.
- Antao, U.; Choma, J.; Dibazar, A.; Berger, T. 40nW subthreshold event detector chip for seismic sensors.

 2015 IEEE International Symposium on Technologies for Homeland Security (HST), 2015, pp. 1–6.

 doi:10.1109/THS.2015.7225288.
- Jeong, S.; Chen, Y.; Jang, T.; Tsai, J.M.; Blaauw, D.; Kim, H.; Sylvester, D. Always-On 12-nW Acoustic Sensing and Object Recognition Microsystem for Unattended Ground Sensor Nodes. *IEEE Journal of Solid-State Circuits* **2018**, *53*, 261–274. doi:10.1109/JSSC.2017.2728787.
- Abdalla, H.; Horiuchi, T.K. An analog VLSI low-power envelope periodicity detector. *IEEE Transactions on Circuits and Systems I: Regular Papers* **2005**, *52*, 1709–1720. doi:10.1109/TCSI.2005.852203.
- Badami, K.M.H.; Lauwereins, S.; Meert, W.; Verhelst, M. A 90 nm CMOS, 6 W Power-Proportional
 Acoustic Sensing Frontend for Voice Activity Detection. *IEEE Journal of Solid-State Circuits* 2016, 51, 291–302.
 doi:10.1109/JSSC.2015.2487276.
- Fuketa, H.; O'uchi, S.; Matsukawa, T. A 0.3V 1-μW Super-Regenerative Ultrasound Wake-Up Receiver
 With Power Scalability. *IEEE Transactions on Circuits and Systems II: Express Briefs* 2017, 64, 1027–1031.
 doi:10.1109/TCSII.2016.2621772.
- Rekhi, A.S.; Arbabian, A. Ultrasonic Wake-Up With Precharged Transducers. *IEEE Journal of Solid-State Circuits* **2019**, *54*, 1475–1486. doi:10.1109/JSSC.2019.2892617.
- Fourniol, M.; Gies, V.; Barchasz, V.; Kussener, E.; Barthelemy, H.; Vauché, R.; Glotin, H. Analog Ultra Low-Power Acoustic Wake-Up System Based on Frequency Detection. 2018 IEEE International Conference on Internet of Things and Intelligence System (IOTAIS), 2018, pp. 109–115. doi:10.1109/IOTAIS.2018.8600849.

- Woias, P.; Heller, S.; Pelz, U. A highly sensitive and ultra-low-power wake-up receiver for energy-autonomous embedded systems. *Journal of Physics: Conference Series* **2018**, 1052, 012024. doi:10.1088/1742-6596/1052/1/012024.
- Pletcher, N.M.; Gambini, S.; Rabaey, J.M. A 2GHz 52 uW Wake-Up Receiver with -72dBm Sensitivity Using
 Uncertain-IF Architecture. 2008 IEEE International Solid-State Circuits Conference, Digest of Technical
 Papers, 2008, pp. 524–633.
- Fourniol, M.; Gies, V.; Barchasz, V.; Kussener, E.; Barthelemy, H.; Vauché, R.; Glotin, H. Low-Power Wake-Up System based on Frequency Analysis for Environmental Internet of Things. 2018 14th IEEE/ASME International Conference on Mechatronic and Embedded Systems and Applications (MESA), 2018, pp. 1–6.
- 30. Xiaoqiong Zuo.; Liu Yaxian. Low power performance achievement in embedded system. 2011
 2nd International Conference on Artificial Intelligence, Management Science and Electronic Commerce (AIMSEC), 2011, pp. 4655–4658.
- Magno, M.; Cavigelli, L.; Mayer, P.; v. Hagen, F.; Benini, L. FANNCortexM: An Open Source Toolkit for
 Deployment of Multi-layer Neural Networks on ARM Cortex-M Family Microcontrollers: Performance
 Analysis with Stress Detection. 2019 IEEE 5th World Forum on Internet of Things (WF-IoT), 2019, pp.
 793–798.
- Marzetti, S.; Gies, V.; Barchasz, V.; Barthélemy, H.; Glotin, H.; Kussener, E.; Vauché, R. Embedded Learning
 for Smart Functional Electrical Stimulation. 2020 IEEE International Instrumentation and Measurement
 Technology Conference, 2020.
- Gies, V.; Barchasz, V.; Glotin, H. SMIOT: Scientific Microsystems for the Internet of Things, Technological Platform. http://www.smiot.fr.
- Glotin, H.; Giraudet, P.; Ricard, J.; Malige, F.; Patris, P.; Roger, V.; Prévot, J.M.; Poupard, M.; Philippe, O.;
 Cosentino, P. Projet VAMOS: Visées aeriennes de mammifères marins jointes aux obervations acoustiques
 sous-marines de la bouée BOMBYX et Antares: nouveaux modèles en suivis et lois allométriques du

 Physeter macrocephalus, Ziphius Cavirostris et autres cétacés. Technical report, Univ. Toulon, 2017. http://sabiod.org/pub/PELAGOS_VAMOS.pdf.
- 517 35. Maxim. MAX409: 1.2 uA Max, Single/Dual/Quad, Single-Supply Op Amps. Rev. 4.
- 518 36. Diodes Incorporated. SD103AW: Schottky barrier diode. Rev. 25.
- 519 37. Texas Instruments. LPV811: Precision 425 nA nanopower operational amplifiers. Rev. 2016.
- 520 38. Analog Devices. AD5222: Increment/Decrement Dual Digital Potentiometer. Rev. 0.
- 39. Texas Instruments. CC2652R: SimpleLink™ Multiprotocol 2.4 GHz Wireless MCU, 2018. Rev. 04/2020.
- 40. Linear Technology. LTC1662: Ultralow Power, Dual 10-Bit DAC in MSOP. Rev. A.
- 523 41. Texas Instruments. MCP1810: Ultra-Low Quiescent Current LDO Regulator, 2016. Rev. 2018.
- 524 42. ST. TS881: Rail-to-rail 0.9 V nanopower comparator. Rev. 2.
- Best, P.; Marzetti, S.; Poupard, M.; Ferrari, M.; Paris, S.; Marxer, R.; Philippe, O.; Gies, V.; Barchasz, V.; Glotin, H. Stereo to five-channels bombyx sonobuoys from four years cetacean monitoring to real-time whale-ship anti-collision system. *In Proc. of the Acustica Symposium* **2020**.

© 2021 by the authors. Submitted to *Electronics* for possible open access publication under the terms and conditions of the Creative Commons Attribution (CC BY) license (http://creativecommons.org/licenses/by/4.0/).